

# Specification of generator set



Power Your Imagination

Shandong Superwatt Power Equipment Co., Ltd





### Specification of genset

Model: SCM55

#### Main parameters

• Prime power: 40kW/50kVA

Standby power: 44kW/55kVA

• Frequency: 50Hz

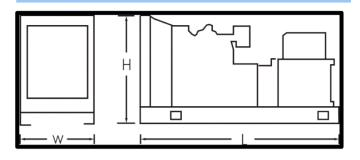
Rated speed: 1500r/min

Rated Voltage: 380/400/415V

• Factor: 0.8

• Start mode: DC24V/electrical start

### Size and Weight



Size Weight L×W×H (mm) (Kg)

● Open type: 2100×730×1570 1170

• Silent type: 2300×1030×1875 1390

• Super silent: 2800×1120×1920 1578

### **Operation conditions**

• Operation temp:  $\leq 40^{\circ}$ C

● altitude:  $\leq 1000 \%$ 

• Humidity: ≤60%

#### Note:

- 1. When the ambient temperature is higher than  $40\,^{\circ}\text{C}$  or the altitude is higher than 1000 meters, the power decreases, which needs to be corrected.
- 2. Excessive humidity requires corresponding measures.

#### Remark

- Prime Power (PRP): Refers to the unit can run continuously for 24 hours under variable load, allowing
  10% overload every 12 hours for 1 hour.
- Standby power (ESP): at an average load rate of 80%, for no more than 500 hours a year. No overload is allowed.
- Each unit has passed the load test of 0%, 25%, 50%, 75%, 100%, 110% and static, transient response capacity, all protection devices and control systems have passed strict inspection before the factory qualified
- Warranty: one year or 1000 hours from the first startup after commissioning or 18 months from shipment date (whichever comes first).





## Specification of engine

# Fuel Consumption

standby power: 14.1L/h

Model: 4BTA3.9-G2

• 100% prime power: 12.9L/h

• 75% prime power: 10.0L/h

• 50% prime power: 7.0L/h

### **Engine parameters**

Manufacturer: CUMMINS(DCEC)

Aspiration: Turbochanger Aftercooler

Cooling: Water-cooling

No. of cylinder/arrangement: 4/in-line

• Displacement: 3.9L

Bore: 102mm

Stroke: 120mm

Compression Ratio: 18.0:1

Rated speed: 1500r/min

Prime/standby power: 50kW/55kW

Dry weight: 350kg

Governor: Electronic

### **Exhaust system**

Max allowable back pressure: 10kPa

### Lubrication system

capacity: 10.9L

pressure @idle speed: 207kPa

pressure @rated speed: 345kPa

# Air Induction system

Maximum Allowable Intake Air Restriction:

With dirty Filter Element: 6.2kPa

With Clean Filter Element: 3.7kPa

### **Electrical System**

Battery recharge: 24V/40A

Min battery capacity (CCA): 312CCA

### Cooling system

Coolant capacity Engine only: 8.3L

Standard Thermostat range: 83-95℃

Minimum Pressure Cap: 69kPa

Maximum Allowable Temperature

(Stand\_by/Prime): 104/100°C





# Specification of alternator

Model: ECP32-1M/4C

### Alternator parameters

Manufacturer: mecc alte

Rated voltage: 380/400/415V

Rated frequency: 50Hz

Power factor: 0.8

Rated power: 40kW/50kVA

Insulation class: H

Temp. Rise class: H

Protection: IP23

■ Ambient temperature: 40°C

Altitude: ≤1000m

Overspeed: ≤2250rpm

#### **Features**

• Phases: 3

• Winding pitch: 2/3

Excitation system: self-excitation

No. of Bearing: 1

Connection type: Star

• Poles: 4

Waveform Distors. (THD): <5%</li>

Telephone Interference (THF): <2%</li>



### SWT control system-standard for single unit



Note: the picture is for reference only. The specific model is subject to the formal quotation

Please refer to "SWT parallel system" if sychronising units are required.

#### **Features**

- LCD Screen, keys operation
- Multilingual display
- control and protection functions
- Engine and alternator parameter detection
- Local and remote start
- Reasonable keys layout, friendly interface
- Multiple communication interfaces available
- Event logs
- IP65 Overall



### Control box (Templet)



#### **Features**

- User ID display function
- Parameters can be fully configured through PC software
- LED and LCD alarm lamps
- Magnetic sensor speed detection
- Work mode selectors (switchable)
- Preset auto start/stop cycle
- Fuel quantity detection, low oil level alarm
- Voltage measurement
- Current measurement
- Generator /mains circuit breaker control
- Plug terminal type wiring design
- Power saving mode
- Switch between generator /mains load
- Upgradeable Firmware

### Operation brief

- It is controlled by start, stop, auto and manual buttons on the panel
- The user can set the data of the module through the panel button, or the setting data can be uploaded through the configuration operation software via USB interface

### Advantage

- The real-time clock provides accurate event logging
- Provide free PC software license
- Advanced PCB layout ensures high quality of modules
- Modular design, excellent stablility
- Various communication interfaces available





# ATS (Auto transfer system) optional



### **Function**

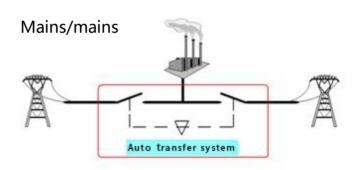
Particular ATS controller, which combines measurement, display, control for the automatic control on mains/mains or mains/ generator system.

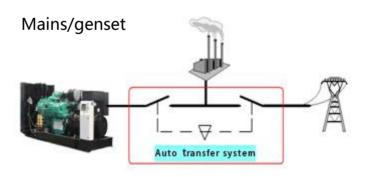
Note: communication function requires extra communication module. The picture is for reference only. The specific model is subject to the quotation

### **Features**

- Microcomputer control, all digital technology
- Display the operating state of ATS and the operation mode of controller directly through the LCD screen
- Operating parameters can be input via the LCD screen and the keys of controller
- Measuring data (including voltage/frequency) through LCD screen
- PC-level switch and electromagnetic driven structure can realize fast on-load switching of two power sources (switching time ≤80ms)
- Electrical and mechanical double interlock mechanism, the main loop contact for the two static structure, the moving contact using a "V" design, from the design to ensure that the two power supply will not be shortcircuit.
- Coil control power supply can be provided by the main and standby AC or DC power supply, without additional control power supply

#### Case









## SWT paralleling system (Optional)

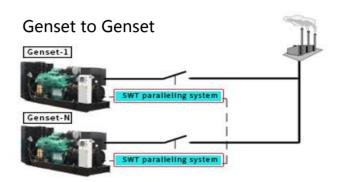
### **Function**

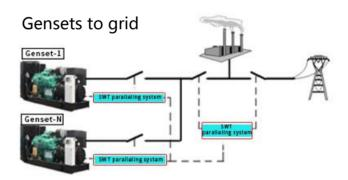
SWT paralleling system is specially designed for gensets & grid system paralleling (set to set or set to grid), up to 32 units synchronise automatically, realize the automatic starting unit automatic parallel operation, and according to the load size the number of units in operation or exit the operation. When mains return to normal, the unit will automatically discharge and cooling down, the system can start paralleling mains grid, automatic transfer and PLC control load can also be customized upon customer requirements, the control of multiple load and multiplex mains SWT paralleling system can also be used with ATS.

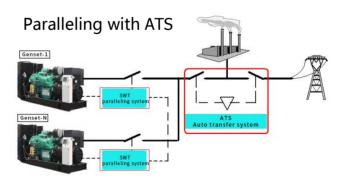
#### **Features**

- SWT paralleling system comprises international famous brand controller. PLC system, touch screen etc are available upon customer requests
- Integrated with advanced control technology, perfect function, safe, durability and reliability.
- Smart and flexible, one machine one screen, the unit can be used independently or parallelly
- Easy to operate, fully automatic, Chinese and English operating system, built-in fault detection
- The system can automatically input the appropriate number of units according to the load size to avoid the operation of high-power units with small load and realize the off- peak control
- Easy to expand capacity, just install the required power units, convenient to add units for the expansion in the future.

#### Case











### **Accessories list**

# ->>>>

### Standard accessories



- Engine
- Alternator
- Chassis
- Control box
- Controller for single unit
- Circuit breaker (up to 1200kW)
- Industrial muffler
- Flange of muffler
- Bellow joint
- Shock absorber
- Base tank (up to 200kW)

- Test report
- Certificate of quality
- Schematic diagram
- Installation manual
- Operation manual

# ->>>>

# **Optional accessories**

((((-

- ☐ Daily fuel tank/bulk fuel tank
- Residential silencer
- ☐ Power cable
- ☐ Anti condensation heater (alternator)
- □ battery charger
- ☐ Water jacket heater
- □ Oil heater
- ☐ Fuel level sensor
- ☐ Auto oil make-up device

Containerized enclosure

- ☐ Auto fuel filling device
- $\square$  Soundproof enclosure
- □ Trailer

- Exhaust pipe
  - Hot air discharge duct
  - RS485 extension module
  - Ethernet communication
  - Cloud monitor
  - ATS panel
  - Motorized circuit breaker
  - Synchronizing system
  - Spare parts

#### Deepsea controller

- O DSE6020
- O DSE7320
- O DSE8610
- O DSE8620
- O DSE8660

ComAp controller

- MRS16
- O AMF25
- O IG200
- IG-NTC
- O IM-NT

#### Smartgen controller

- O HGM4010
- O HGM4020
- HGM6110
- HGM6120
- HGM9510
- O HGM9520

SWT reserves the right to change technical data or modify this document without prior notice. This document cannot be reprinted without the permission of SWT.

For further information, please visit http://www.swt.cn/

Hotline: 0086-537-2780018

E-mail: <u>info@swt.cn</u>

Add: 7th Industry Park, Jining Hi-Tech Zone,

Shandong, China. PC: 272104