

Specification of generator set



Power Your Imagination

Shandong Superwatt Power Equipment Co., Ltd





Specification of genset

Model: SPM1520

Main parameters

Prime power: 1100kW/1375kVA

Standby power: 1216kW/1520kVA

Frequency: 50Hz

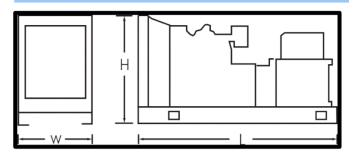
Rated speed: 1500r/min

Rated Voltage: 380/400/415V

• Factor: 0.8

Start mode: DC24V/electrical start

Size and Weight



Size L×W×H (mm) Weight (Kg)

• Open type: $5220 \times 2130 \times 2600$

9500

• Silent type: 40' container

Operation conditions

• Operation temp: $\leq 40^{\circ}$ C

● altitude: ≤ 1000 米

■ Humidity: ≤60%

Note:

- 1. When the ambient temperature is higher than $40\,^{\circ}\text{C}$ or the altitude is higher than 1000 meters, the power decreases, which needs to be corrected.
- 2. Excessive humidity requires corresponding measures.

Remark

- Prime Power (PRP): Refers to the unit can run continuously for 24 hours under variable load, allowing
 10% overload every 12 hours for 1 hour.
- Standby power (ESP): at an average load rate of 80%, for no more than 500 hours a year. No overload is allowed.
- Each unit has passed the load test of 0%, 25%, 50%, 75%, 100%, 110% and static, transient response capacity, all protection devices and control systems have passed strict inspection before the factory qualified
- Warranty: one year or 1000 hours from the first startup after commissioning or 18 months from shipment date (whichever comes first).





Specification of engine

Model: 4012-46TWG3A

Engine parameters

Manufacturer: Perkins

Aspiration: Turbocharged

Cooling: Water-cooling

No. of cylinder/arrangement: 12/V

Displacement: 45.842L

Bore: 160mm

Stroke: 190mm

Compression Ratio: 13:1

Rated speed: 1500r/min

Prime/standby power: 1200kW/1314kW

Dry weight: 4400kg

Governor: Electronic

Fuel consumption

Type of injection: Direct injection

Injector type: Unit injector

Injector pressure: 23.4bar

• 110% prime power: 315L/h

• 100% prime power: 281L/h

75% prime power: 212L/h

● 50% prime power: 149L/h

Exhaust system

Max allowable back pressure: 5kPa

Lubrication system

• Capacity: 177L

Max continuous oil temperature: 105 ℃

Air Induction system

Maximum Intake Air Restriction

clean filter: 2kPa

dirty filter: 4kPa

Electrical system

• Alternator: 40A-24V

• Starter motor: 16.4kW-24V

Cooling system

Coolant capacity: 198L

Thermostat operating range: 71-85 °C

Maximum top tank temperature: 98 °C

Model: ECO43 VL4A





Specification of alternator

Alternator parameters

Manufacturer: Meccalte

Rated voltage: 380/400/415V

Rated frequency: 50Hz

Power factor: 0.8

Rated power: 1120kW/1400kVA

Insulation class: H

Temp. Rise class: H

Protection: IP23

• Ambient temperature: $40^{\circ}\mathrm{C}$

Altitude: ≤1000m

Overspeed: ≤2250rpm

Features

• Phases: 3

• Winding pitch: 2/3

No. of Bearing: 1

Connection type: Star

• Poles: 4

Waveform Distors. (THD): <5%

Telephone Interference (THF): <2%



SWT control system-standard for single unit



Note: the picture is for reference only. The specific model is subject to the formal quotation

Please refer to "SWT parallel system" if sychronising units are required.

Features

- LCD Screen, keys operation
- Multilingual display
- Control and protection functions
- Engine and alternator parameter detection
- Local and remote start
- Reasonable keys layout, friendly interface
- Multiple communication interfaces available
- Event logs
- IP65 overall



Control box (Templet)



Features

- User ID display function
- Parameters can be fully configured through PC software
- LED and LCD alarm lamps
- Magnetic sensor speed detection
- Work mode selectors (switchable)
- Preset auto start/stop cycle
- Fuel quantity detection, low oil level alarm
- Voltage measurement
- Current measurement
- Generator /mains circuit breaker control
- Plug terminal type wiring design
- Power saving mode
- Switch between generator /mains load
- Upgradeable Firmware

Operation brief

- It is controlled by start, stop, auto and manual buttons on the panel
- The user can set the data of the module through the panel button, or the setting data can be uploaded through the configuration operation software via USB interface

Advantage

- The real-time clock provides accurate event logging
- Provide free PC software license
- Advanced PCB layout ensures high quality of modules
- Modular design, excellent stablility
- Various communication interfaces available





ATS (Auto transfer system) optional



Function

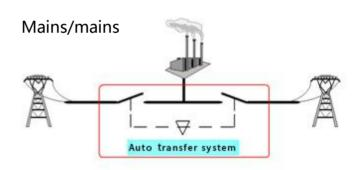
Particular ATS controller, which combines measurement, display, control for the automatic control on mains/mains or mains/ generator system.

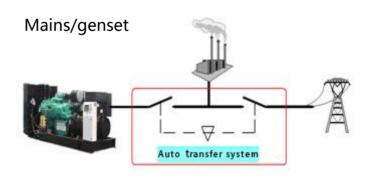
Note: communication function requires extra communication module. The picture is for reference only. The specific model is subject to the quotation

Features

- Microcomputer control, all digital technology
- Display the operating state of ATS and the operation mode of controller directly through the LCD screen
- Operating parameters can be input via the LCD screen and the keys of controller
- Measuring data (including voltage/frequency) through LCD screen
- PC-level switch and electromagnetic driven structure can realize fast on-load switching of two power sources (switching time ≤80ms)
- Electrical and mechanical double interlock mechanism, the main loop contact for the two static structure, the moving contact using a "V" design, from the design to ensure that the two power supply will not be shortcircuit.
- Coil control power supply can be provided by the main and standby AC or DC power supply, without additional control power supply

Case









SWT paralleling system (Optional)

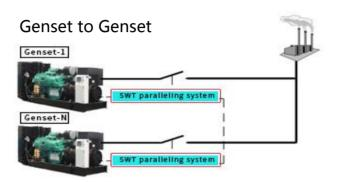
Function

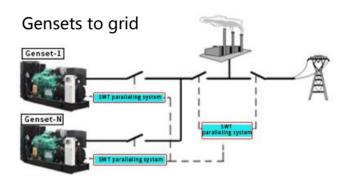
SWT paralleling system is specially designed for gensets & grid system paralleling (set to set or set to grid), up to 32 units synchronise automatically, realize the automatic starting unit automatic parallel operation, and according to the load size the number of units in operation or exit the operation. When mains return to normal, the unit will automatically discharge and cooling down, the system can start paralleling mains grid, automatic transfer and PLC control load can also be customized upon customer requirements, the control of multiple load and multiplex mains SWT paralleling system can also be used with ATS.

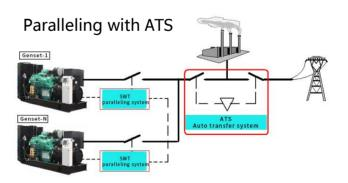
Features

- SWT paralleling system comprises international famous brand controller. PLC system, touch screen etc are available upon customer requests
- Integrated with advanced control technology, perfect function, safe, durability and reliability.
- Smart and flexible, one machine one screen, the unit can be used independently or parallelly
- Easy to operate, fully automatic, Chinese and English operating system, built-in fault detection
- The system can automatically input the appropriate number of units according to the load size to avoid the operation of high-power units with small load and realize the off- peak control
- Easy to expand capacity, just install the required power units, convenient to add units for the expansion in the future.

Case











Accessories list

->>>>

Standard accessories



- Engine
- Alternator
- Chassis
- Control box
- Controller for single unit
- Circuit breaker (up to 1200kW)
- Industrial muffler
- Flange of muffler
- Bellow joint
- Shock absorber
- Base tank (up to 200kW)

- Test report
- Certificate of quality
- Schematic diagram
- Installation manual
- Operation manual

->>>>

Optional accessories

((((-

- ☐ Daily fuel tank/bulk fuel tank
- Residential silencer
- ☐ Power cable
- ☐ Anti condensation heater (alternator)
- □ battery charger
- ☐ Water jacket heater
- □ Oil heater
- ☐ Fuel level sensor
- ☐ Auto oil make-up device

Containerized enclosure

- ☐ Auto fuel filling device
- ☐ Soundproof enclosure
- ☐ Trailer

- Exhaust pipe
- Hot air discharge duct
- RS485 extension module
- Ethernet communication
- Cloud monitor
- ATS panel
- Motorized circuit breaker
- Synchronizing system
- Spare parts

Deepsea controller

- O DSE6020
- O DSE7320
- O DSE8610
- O DSE8620
- O DSE8660

ComAp controller

- MRS16
- O AMF25
- O IG200
- IG-NTC
- O IM-NT

Smartgen controller

- O HGM4010
- O HGM4020
- HGM6110
- HGM6120
- HGM9510
- HGM9520

SWT reserves the right to change technical data or modify this document without prior notice. This document cannot be reprinted without the permission of SWT.

For further information, please visit http://www.swt.cn/

Hotline: 0086-537-2780018

E-mail: info@swt.cn

Add: 7th Industry Park, Jining Hi-Tech Zone,

Shandong, China. PC: 272104